momentum global investment management

Momentum Passive Plus Cautious Portfolio 31 March 2025

For professional advisors only

INVESTMENT OBJECTIVE & STRATEGY

The Momentum Passive Plus Cautious Portfolio aims to deliver growth in real terms aligned to the risk profile of the solution, with anticipated volatility in the range of 4-7%. The portfolio aims to operate within the 'low' risk profile. The portfolio will invest across a range of asset classes using passive

INVESTMENT TEAM







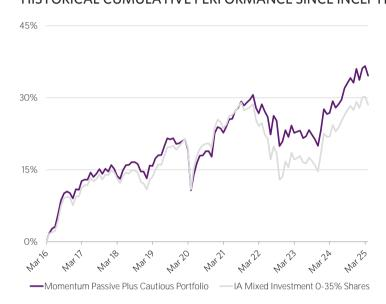
Gregoire Sharma. CFA enior Portfolio



Gabby Byron

Our investment approach is team based with all portfolio managers having specific areas of research focus and access to and input from the wider Momentum Global Investments team.

HISTORICAL CUMULATIVE PERFORMANCE SINCE INCEPTION¹



CUMULATIVE PERFORMANCE (%)	1 month	3 months	6 months	1 year	3 years	5 years	Since inception annualised
Portfolio return	(1.5)	0.7	0.4	4.1	4.6	21.6	3.3
IA Mixed Investment 0-35% Shares	(1.3)	0.5	0.2	3.4	3.1	15.9	2.8
Difference	(0.2)	0.2	0.2	0.7	1.5	5.7	0.5

DISCRETE ANNUAL	31 Mar				
PERFORMANCE (%)	2025	2024	2023	2022	2021
Portfolio return	4.1	5.2	(4.4)	3.7	12.0

Source: Morningstar, MGIM
The value of the underlying funds and the income generated from them can go down as well as up, and is not guaranteed. Investors may not get back the original amount invested. The value of investments involving exposure to foreign currencies can be affected by currency exchange rate fluctuations. Past performance is not a guide to future

MONTHLY COMMENTARY

- The first quarter of 2025 marked the beginning of a new era, both geopolitically and economically, as the Trump administration reshapes the global order. Trump 2.0's sweeping policy changes tariffs, deregulation, and protectionism have heightened uncertainty, damaging consumer and business confidence and raising recession fears. March's market performance reflected this growing unease.
- A wave of new tariffs and escalating trade tensions have weighed on investor sentiment, with the US reinforcing its focus on China as its primary geopolitical adversary. European allies face mounting pressure to increase defence spending, with Germany taking extraordinary steps to loosen fiscal constraints and fund military éxpansion.
- military expansion. Equity markets saw increased volatility. Tariff concerns and doubts over US Al competitiveness extended the sell-off in megacap tech. The MSCI World index declined -6.8% in March, with the S&P 500 down -8.0%. European and UK equities were more resilient, falling -2.9% and -1.8%, respectively. The global bond market provided mixed signals returning 0.6% over the month as measured by the ICE BofA Global Broad Market index, with UK gilts and UK investment grade corporate bonds returning -1.2% and -0.9% respectively. US treasuries acted as a safe haven, with 10-year yields falling to 4.20% amid growth concerns. In contrast, German yields rose to 2.74%, as fiscal stimulus plans boosted growth expectations. Currency markets saw the dollar weaken 2.6% against the pound, reversing much of its post-election gains, reflecting a reassessment of US economic prospects. Meanwhile, gold continued its strength, rising by 6.6%, demonstrating its value as a hedge against geopolitical risk and inflation uncertainty. President Trump's 'Liberation Day' tariffs, including 25% levies on non-US automobiles and escalating duties on key imports, introduced significant downside risks to global growth. Early estimates suggest a potential 1-1.5% drag on global GDP, though the full impact remains uncertain and will depend on retaliatory actions from affected nations.

- from affected nations.

 As markets navigate this complex environment, volatility is likely to persist. While tactical opportunities may emerge, caution remains warranted. We continue to emphasise diversification across and within asset classes, balancing risk exposure while seeking attractive entry points amid market dislocations.

Source: Bloomberg Finance LP, MGIM

PLATFORM AVAILABILITY

abrdn





PORTFOLIO RATINGS



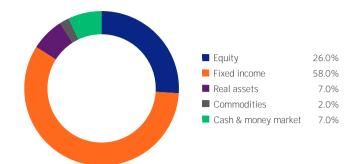




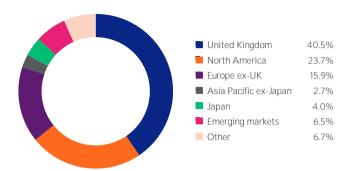




ASSET ALLOCATION



GEOGRAPHIC ALLOCATION



Allocations subject to change. Source: MGIM

TOP TEN HOLDINGS

HC	DLDING	
1.	Vanguard US Government Bond Index	16.5%
2.	iShares UK Gilts All Stocks Index	13.0%
3.	L&G Global Infrastructure Index	8.0%
4.	Vanguard UK Short-Term Investment Grade Bond Index	7.5%
5.	Vanguard Euro Government Bond Index	7.5%
6.	iShares Environment & Low Carbon Tilt Real Estate Index	7.0%
7.	Fidelity Index World	6.5%
8.	BlackRock ICS Sterling Liquidity	5.0%
9.	L&G Global Inflation Linked Bond Index	5.0%
10.	Vanguard FTSE UK All Share Index	4.5%

PORTFOLIO DETAILS

PORTFOLIO DETAILS	
Investment manager	Momentum Global Investment Management Limited (MGIM)
Inception	1 March 2016
Currency	GBP
Minimum investment	£1,000
Investment timeframe	4 years +
Target volatility	5-8%
Benchmark	IA Mixed Investment 0-35% Shares
AMC	0.15%
OCF ²	0.32%

Source: MGIM

²As at 31.03.2025, 0.32% of the Net Asset Value of the portfolio was incurred as charges, levies and fees related to the management of the portfolio. The ratio does not include platform provider's charges.

CONTACT US

STEVE HUNTER Head of Business Development D 0151 906 2481 M 07470 478 974 E steve.hunter@momentum.co.uk

EMMA CLIFT Head of Distribution Services D 020 7618 1806 E distributionservices@momentum.co.uk

JONATHAN GARNER Business Development Consultant D 0151 906 2479 M 07469 392 164 E ionathan.garner@momentum.co.uk

IMPORTANT INFORMATION

Prior to 15.04.2024 the Momentum Passive Plus Cautious Portfolio was known as pi Cautious Portfolio.
Fact sheet geographic allocation percentages are in some cases based on the normalised (or benchmark) asset allocations of investee funds, as opposed to the actual exposures of those funds at the date of the fact sheet. This reflects the expected average allocation over time which will result from decisions to hold particular funds.

date of the fact sheet. This reflects the expected average allocation over time which will result from decisions to hold particular funds.

This material is confidential and is intended solely for the use of the person or persons to whom it is given or sent and may not be reproduced, copied or given, in whole or in part, to any other person. It is not an invitation to subscribe and is by way of information only. Nothing contained herein constitutes investment, legal, tax or other advice nor is it to be solely relied on in making an investment or other decision. If you are considering investing in the Momentum Passive Plus Portfolios ("Portolios") clients should consult a suitably qualified and approved Financial Adviser. The performance shown represents performance of the Portfolios that are periodically restructured and rebalanced based on the impact of material, economic and market factors that influence MGIM's decision-making on asset allocation. The Portfolios are applied to client accounts by the platform provider but it may take some time for the client accounts to mirror the performance of the Portfolios. It is for this reason that client accounts may not have achieved exactly the same returns as the Portfolios. The performance of the Portfolios is based on the actual performance of the underlying funds included in the portfolios. These performance figures have not been audited by an external body. The value of investments may go down as well as up and the value will depend on fluctuations in financial markets outside MGIM's control, as a result an investor may not get back the amount invested. Past performance is not indicative of future performance and reference to a security is not a recommendation to buy or sell that security. Portfolio ratings: Defaqto is a financial information business. Profile published 18.03.2025 by Distribution Technology based on data and information as at 31.12.2024.

This material is issued and approved by MGIM, authorised and regulated by the Financial Conduct Authority (FC Rex Building, 62 Queen Street, London EC4R 1EB.

