

momentum global investment management

Momentum Managed Portfolio 7

31 October 2024 For professional advisors only

INVESTMENT OBJECTIVE & STRATEGY

To achieve inflation beating returns over time from a mix of different asset classes, within a tight risk controlled framework. The Portfolio can invest in a range of asset classes such as equities, bonds, real assets, absolute return funds and cash. Managed Portfolio 7 will actively pursue a growth strategy by holding assets at the higher end of the risk spectrum and aims to deliver a commensurate rate of return given its volatility parameters.

INVESTMENT TEAM







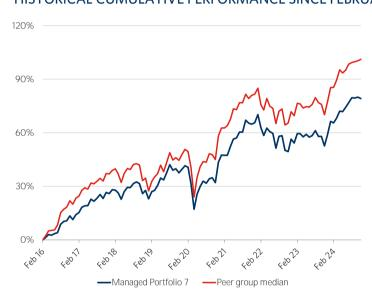
Gregoire Sharma Senior Portfolio & Research Analyst



Gabby Byron

Our investment approach is team based with all portfolio managers having specific areas of research focus and access to and input from the wider Momentum Global Investments team.

HISTORICAL CUMULATIVE PERFORMANCE SINCE FEBRUARY 20161



CUMULATIVE PERFORMANCE (%)	1 month	3 months	6 months	1 year	3 years	5 years	Since inception annualised
Portfolio return	(0.5)	(0.3)	4.2	17.3	8.7	30.2	6.4
Peer group median	0.4	0.9	4.0	18.2	11.2	39.2	7.4

DISCRETE ANNUAL	31 Oct				
PERFORMANCE (%)	2024	2023	2022	2021	2020
Portfolio return	17.3	2.1	(9.3)	24.8	(4.0)

Sources: Bloomberg Finance LP, Morningstar, MGIM.
Peer group: Dynamic Planner Risk Profile 7. Performance is calculated on a total return basis in GBP terms. The value of the underlying funds and the income generated from them can go down as well as up, and is not guaranteed. Investors may not get back the original amount invested. The value of investments involving exposure to foreign currencies can be affected by currency exchange rate fluctuations.

Past performance is rot a quida to future performance. Past performance is not a guide to future performance

MONTHLY COMMENTARY

- In October, the most significant market shift was a substantial rise in bond yields, reversing much of the decline seen in Q3. Following the Fed's 50bps rate cut on September 18th, the 10-year Treasury yield, which had fallen to 3.7%, rose by almost 60bps by the end of October, reaching around 4.3%. This increase continued post-election, nearing 4.5%. Expectations for future rate cuts also changed significantly, with the Fed Funds rate now projected to be 3.78% by the end of 2025, up from 2.78% in mid-September.
- Bonds had a poor month, with global bonds returning -3.4% and UK gilts and UK investment grade corporate bonds returning -2.8% and -1.4% respectively. US Treasuries and US investment grade corporate bonds returned 1.9% and 1.8%, with the dollar rising 3.7% against the pound. Global developed markets returned 2.1% with emerging markets returning -0.4%. Within developed equities, the US was the strongest performer over October, returning 3.2% in GBP terms. Elsewhere, gold rose by 8.5%.
- The US economy continued to show strength, with Q3 GDP growing at an annualised rate of 2.8%. Labour market data was mixed but generally indicated resilience. This economic strength led the Fed to push back against market expectations for aggressive rate cuts.
- Outside the US, the ECB made its second 25bps rate cut of the cycle, responding to a fall in Euro Area CPI to 1.7% in September and ongoing weakness in the manufacturing sector. In Japan, political uncertainty arose after the ruling coalition lost its majority in a snap election. And in the UK, the Labour government's first budget introduced significant tax increases and public spending, raising inflation risks and bond yields.
- Overall, while the US showed economic resilience, high tax and regulatory regimes in Europe and the UK continued to stifle growth. Our investment strategy remains cautiously constructive, with plans to add to risk assets during periods of market weakness.

Source: Bloomberg Finance LP, MGIM

PLATFORM AVAILABILITY

abrda







PORTFOLIO RATINGS





SS&C ##Hubwise





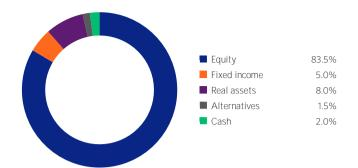
true **potential**



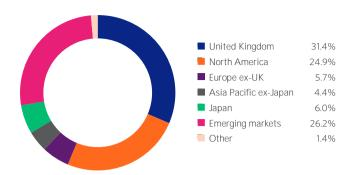


👥 wealthtime

ASSET ALLOCATION



GEOGRAPHIC ALLOCATION



Allocations subject to change. Source: MGIM

TOP TEN HOLDINGS

HC	DLDING	
1.	TM Redwheel UK Equity Income	12.0%
2.	Fidelity Index World	11.0%
3.	JPM Emerging Markets Income	10.5%
4.	Stewart Investors Asia Pacific Leaders Sustainability	10.0%
5.	IFSL Evenlode Global Income	9.5%
6.	Jupiter UK Smaller Companies	7.0%
7.	Trojan Global Equity	7.0%
8.	IFSL Evenlode Income	6.0%
9.	Fidelity Index Japan	4.0%
10.	L&G EM Government Bond \$ Index	4.0%

PORTFOLIO DETAILS

PORTFOLIO DETAILS					
Investment manager	Momentum Global Investment Management Limited (MGIM)				
Inception	1 January 2010				
MGIM management from	1 February 2016				
Currency	GBP				
Minimum investment	£1,000				
Tactical version	.v48				
Target volatility	12-16%				
Target return	max risk adjusted return				
AMC	0.25%				
OCF ²	0.93%				

Source: MGIM

²As at 30.06.2024, 0.93% of the Net Asset Value of the portfolio was incurred as charges, levies and fees related to the management of the portfolio. The ratio does not include platform provider's charges

CONTACT US

STEVE HUNTER Head of Business Development D 0151 906 2481 M 07470 478 974 E steve.hunter@momentum.co.uk

EMMA CLIFT Head of Distribution Services D 020 7618 1806 E distributionservices@momentum.co.uk

JONATHAN GARNER Business Development Consultant D 0151 906 2479 M 07469 392 164 E jonathan.garner@momentum.co.uk ALISTAIR YEOMAN Business Development Consultant D 020 7618 1785 M 07789 745 214 E alistair.yeoman@momentum.co.uk

IMPORTANT INFORMATION

Fact sheet asset allocation percentages are in some cases based on the normalised (or benchmark) asset allocations of investee funds, as opposed to the actual exposures of those funds at the date of

Fact sheet asset allocation percentages are in some cases based on the normalised (or benchmark) asset allocations of investee funds, as opposed to the actual exposures of those funds at the date of the fact sheet. This reflects the expected average allocation over time which will result from decisions to hold particular funds.

This material is confidential and is intended solely for the use of the person or persons to whom it is given or sent and may not be reproduced, copied or given, in whole or in part, to any other person. It is not an invitation to subscribe and is by way of information only. Nothing contained herein constitutes investment, legal, tax or other advice nor is it to be solely relied on in making an investment or other decision. If you are considering investing in the Momentum Managed Portfolios clients should consult a suitably qualified and approved Financial Adviser. The performance shown represents performance of the Managed Portfolios that are periodically restructured and rebalanced based on the impact of material, economic and market factors that influence MGIM's decision-making on asset allocation. The Managed Portfolios are applied to client accounts by the platform provider but it may take some time for the client accounts to mirror the performance of the Managed Portfolios. It is for this reason that client accounts may not have achieved exactly the same returns as the Managed Portfolios. The performance of the Managed Portfolios. The based on the actual performance of the underlying funds included in the portfolios. These performance figures have not been audited by an external body. The value of investments may go down as well as up and the value will depend on fluctuations in financial markets outside MGIM's control, as a result an investor may not get back the amount invested. Past performance is not indicative of future performance and reference to a security is not a recommendation to buy or sell that security. Portfolio ratings: Defaqto is a financial information business. Profile published 18.06.2024 by Distribution Technology based on data and information as at 31.03.2024. Full FinaMetrica Risk Tolerance Risk scores for the Portfolios is available upon request.

This material is issued and approved by MGIM, authorised and regulated by the Financial Conduct Authority (FCA). MGIM is registered in England and Wales No. 03733094. Registered Office: The

Rex Building, 62 Queen Street, London EC4R 1EB

